

Ē

-

100

MAPI

MAPLE LEAF + HOMES HOME PLANNING GUIDE

TABLE OF CONTENTS

EXTERIOR DOORS	3-5
WINDOWS	6
INTERIOR DOORS	7
MOULDING	8-9
SHINGLES	10
SIDING	11-15
KITCHEN CABINETS	16-19
COUNTERTOPS	20-21
BATHROOM FAUCETS	22
KITCHEN FAUCETS	23
SINKS	24
SHOWERS	25
HEATING	26
LIGHT FIXTURES	27
FLOORING	28-31




TRADITIONAL SERIES

Vision, obscure and venting glass.

Our Traditional Series offers both a stylish and economical option. Traditional doors are crafted to the most rigorous quality standards to be beautiful, practical, strong and durable. You can choose from a variety of designs and decorative grill styles, plus add options like energy-efficient LoE Argon glazing, to create an affordable and attractive entryway for your home.

•	0						
F101	F134	F134 Venting Lite	C2216	3E2248G Venting Lite	F138 Prairie	F138	F138 Venting Lite*
			• •••				
F194	F189	F189 Prairie	F198 Venting Lite*	F190 Venting Lite *Clear vent temp LoE	2248G 2 Panel	189 2 Panel London	6E198 Venting Lite*
4E193* Alys	66170	194 2 Panel London	6E190 Venting Lite	4E228G	Orleans For detailed information about all of our window and door options, visit us at peterkohler.ca or your local Peter Kohler dealer.		
4E195 AIYS	JEI/U		JEISO Venting Lite	4E2209			

*Vent kit grills only available in 3/4" Georgian (white or tan) or 5/8" Flat Colonial (white or tan). *Thumb latch optional.







CATCHET PATINA | 22x14[%]



CACHET PATINA & ZINC

22x48



PATINA

22x64 & 22x36



BISTRO PATINA | 22x48



CLASSIC SERIES







DISCRETION | 22x64

DISCRETION | 22x48

DISCRETION | 22x36

Decorative and stained glass.

Elegant styles and superior performance. The Elegance Series with its unique design styles and impressive variety of options is the ultimate entrance system for your home. Elegance doors combine high performance seals for increased energy efficiency, stylish caming options and accents for unmatched beauty. Options include a variety of decorative glass kits, sidelites and colors. Elegance Series doors, built with uncompromising expertise and unsurpassed quality, offer the ideal blend of beauty and charm to make your home's entrance possibilities a reality.



ZINC | 22X36

CATHEDRAL PATINA | 22x48

LOUNGE ZINC | 22x48

MYSTIQUE ZINC | 22x48







ATTRACTION ANTIQUE BLACK 22x48



EVANGÉLINE II ZINC | 22x48

Decorative silkscreen, etched and sandblasted glass.

Rich glass texture and character. Enjoy abundant natural light and welcome people into your home with the warmth and subtle charm of a Classic Series door. Classic doors create a warm, open feeling while still offering the privacy and security that you need. Our Classic Series door glass comes in a variety of silkscreen, etched and sandblasted finishes that add delicate charm to any doorway. You can even choose a Classic mini-blind door featuring maintenance-free, sealed mini-blinds that allow you to easily control light and privacy.











ALYS | 22x48



SIGNATURE | 22x36

LOUISBOURG | 22X48

LOUISBOURG | 22X36

BEETHOVEN | 22X36



CASEMENT

Our best performing windows against snow, wind and rain. Designed to keep harsh weather out, our casement windows are energy efficient, reliable and practical. They open out to a full 90 degrees via dual or single-arm crank operators and are hinged at the side, making them a great choice for the main and upper levels of your home.

Available in Supreme, Heritage, Estate and Select window types.



SINGLE HUNG

Our single hung windows are easy to clean and take up no additional space when open. The bottom sash slides up to open, stays in place, and tilts in for quick and easy cleaning. Since our single hung windows do not open outward, they're a great choice for rooms that face decks, porches and walkways. Enjoy reduced energy costs with our improved version of this classic window design. Available in Supreme and Select window types.



CAMDEN (STANDARD)



With Moulded wood composite doors you get both functionality and style. Choose from a medley of popular door styles, including Madison, Cambridge, and Santa Fe, while choosing between smooth or wood grain finish. Available with primed finish.

INTERIOR DOORS



Coventry (Optional)



đ

Craftsman (Optional)

Santa Fe (Optional)

VOULDING

MAPLE LEAF + HOMES

Maple Leaf mouldings are available in a variety of profiles from our standard colonial profile, our upgrade wide trim package, our contemporary square edge profile and our Classic Profile complete with Boston Headers. Our mouldings are milled from solid pine and come with a high quality spray painted finish or a stained or clear finish with a sprayed lacquer finish to ensure many years of maintenance free protection.

Colonial Trim Standard	

STANDARD TRIM PACKAGE Doors – 2 ¼" trim Windows – 2 ¼" trim Baseboard – 3 ¼" trim

Options: 2 1⁄2" Rossettes (windows and/or doors) 6 1⁄2" extended window sills c/w 2 1⁄2" Apron

OPTIONAL MOULDINGS



CLASSIC TRIM PACKAGE

Doors – 3 1.2" trim with plith blocks and boston headers Windows – 3 1.2" trim with boston header and 6 $\frac{1}{2}$ " estended sills c/w 3" apron Baseboard – 5 $\frac{1}{4}$ " c/w with outside and inside corner blocks MOULDINGS

HINGLES

Cambridge

IKO's Most Popular Shingle Gives You an (Almost) Unfair Advantage.

Colour Featured: Dual Black

5-7/8" EXPOSURE	WEATHERWOOD	DUAL BLACK	DUAL BROWN	HARVARD SLATE
IKO® ADVANTAGE SIZE	CHARCOAL GREY	DRIFTWOOD	AGED REDWOOD	VINTAGE GREEN
FULL COVERAGE (100 SQ FT/3 BUNDLES)	DUAL GREY	RIVIERA RED	EARTHTONE CEDAR	ALGAE RESISTANT IKO PERFORMANCE



To ensure complete satisfaction, please view several full size shingles and an actual roof installation prior to final colour selection as the shingle swatches and photography shown online, in brochures and in our app may not accurately reflect shingle colour, and do not fully represent the entire colour blend range, nor the impact of sunlight.

¹See Limited Warranty at IKO.com for complete terms, conditions, restrictions, and application requirements. Shingles must be applied in accordance with application instructions and local building code requirements. ² Blue granules may fade after extensive exposure to the sun's ultraviolet rays. **Note**: Product and colour availability may vary by region. Featuring an algae-resistant granule that helps inhibit discolouration caused by blue-green algae. Find out more about IKO products now by talking to an IKO Sales Representative, your professional roofing contractor or contact us at: **Canada 1-855-IKO-ROOF (1-855-456-7663)**, or visit our website at: **IKO.COM**.

NOTE: COLOURS ABOVE ONLY AVAILABLE IN SELECT SHIPPING AREAS

10










NovikShake[™] RS8






NOVIKShake^m

NovikShake RS8 is also available in Blended and Solid color collections. Please refer to our website for more information.

N●V**I**KStone[™]



NovikStone[™] DS

Representation of colors may be slightly different due to printing process. Check color samples for actual colors.





EASTLAND KITCHENS HELPS HOMEOWNERS BRING THEIR VISION FOR A BEAUTIFUL KITCHEN TO LIFE.

- Choose from a broad selection of styles and materials, palette of
- finishes and the latest accessories.
- Soft closing hinges supplied by German manufacturer Blum.
- Quality Canadian design and

Choose your wood and stain colour or opt for the pristine look of a Thermofoil or painted finish.

WOOD SPECIES AND FINISHES




STAIN All wood door styles are available in all stain options.



WOOD PAINTED AND MDF FINISHES

PAINT Color matching available on demand at no extra charge. All door styles are available in all paint options.



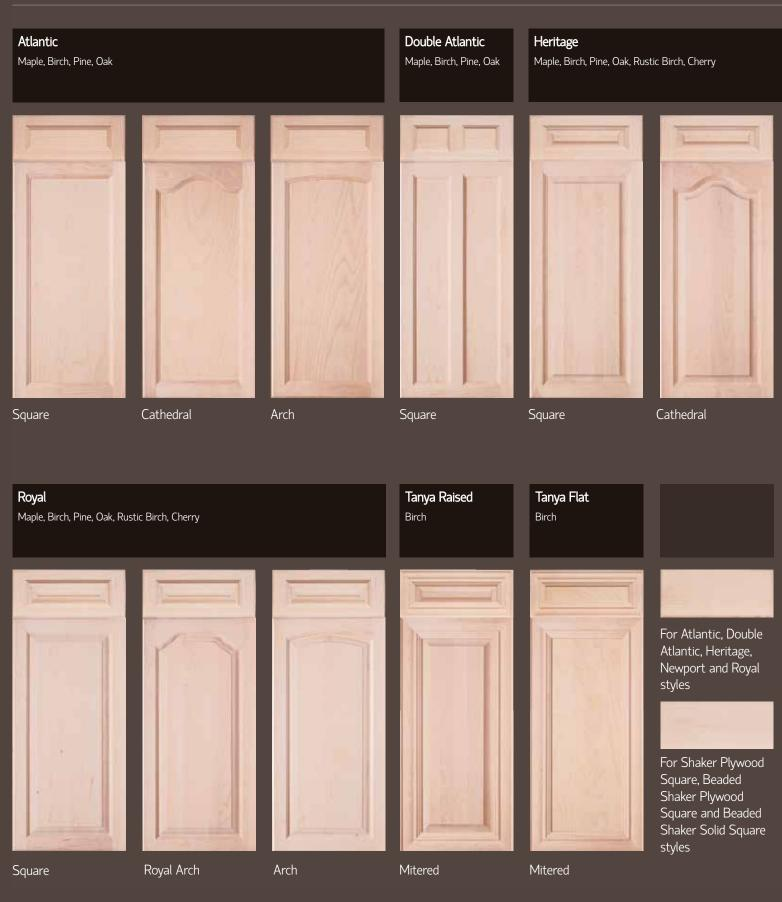
THERMOFOIL All MDF door styles are available in all thermofoil options.



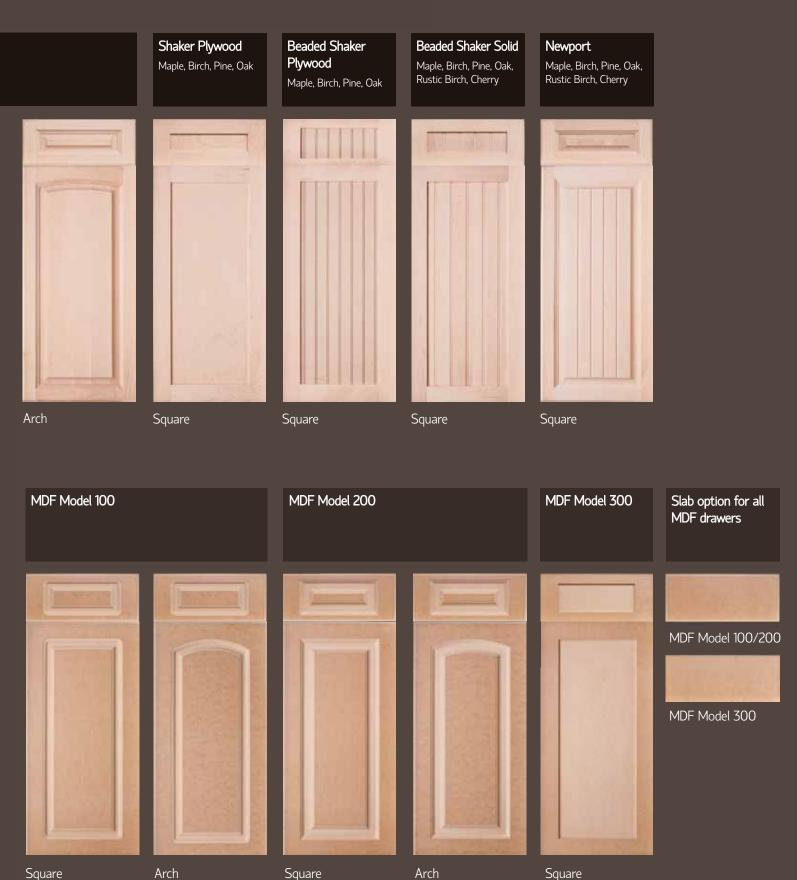
Be sure to view an actual sample at your nearest dealer as the natural grain of your woods can result in colour variations. Visit our website for a complete list of dealers. eastlandkitchens.com

DOOR STYLES

Your own combination of cabinetry features starts with your door style. And there's lots to choose from. Slab fronts are standard with the exception of Tanya Raised and Tanya Flat styles. Five-piece drawer fronts are also available.







Square

Arch

Square

Square



99

ADD ANOTHER DIMENSION TO DESIGN...

Belanger Laminates countertops offer exclusive edge profiles and a seamless countertop that provides a whole new level of style and sophistication. Belanger Laminates countertops take the look of natural surfaces and combines it with the enhanced performance of laminate

DDA

ENDLESS POSSIBILITIES

Belanger Laminates offers an extensive selection of laminate colours from all major manufacturers.

www.belanger-laminates.com



PROFILES

OPTIONAL STANDARD 2300 **GENEVA OPTIONAL** MARBELLA 2100 2700 ORA 3000 TIBURON TIVOLI **AFTON** VALENCIA BARCELONA



Peerless[®] faucets offer proven design in a range of styles and finishes presenting consumers and trade professionals an easy way to refresh the bathroom and kitchen.

peerlessfaucet.com







Single Handle Centerset Lavatory Faucet P88620LF



The look is timeless. The performance is legendary.

At Waltec Industries, we pride ourselves with providing Canadians with quality faucets. It's been over a hundred years since our first products came off the production lines and Waltec products are still known as the "workhorse" of faucets.



SINGLE LEVER PRESSURE BALANCED TUB & SHOWER

10W243

- Pressure Balancing Cartridge with integral spool and sleeve assembly.
- Adjustable hot water limit stop. Turn on and off through the cold position.
- Metal lever handle


waltecfaucets.ca



Every design starts with inspiration.

Since 1954, Delta Faucet Company has looked at the world around us for inspiration, not just in our designs but in our inventive technologies. As we innovate the way people interact with water every day, we're doing it with a focus on fresh, versatile styles that are sure to catch your eye.

deltafaucet.ca





MAPLE LEAF + HOMES HOME PLANNING GUIDE 23



STANDARD



RDL2031/3 Complete with waste fittings.



QDLF2031/8/1 Dualmount for installation above or below counter. Complete with waste fittings.

OPTIONAL



KGDL2031/8ON Complete with one bottom grid and waste fittings. Optional color matched faucet and soap dispenser available.



Kindred Accessories ... for a little extra help in the kitchen.



Available in batch & continuous feed models.



KFPDPD1700 & **KSD1700** Availble in five nature inspired colors.


MAPLE LEAF * HOMES HOME PLANNING GUIDE



by MAAX

Innovative Shower Wall Panels Installs in just 1 day!

U tile by MAAX is an innovative shower wall solution that comes in a range of rich colors, deep textures and stylish patterns that look exactly like tile but without the hassles. A selection of more than 20 patterns and colors is being offered in our Designer Series. See for yourself at www.utilebymaax.com



IEATERS

THE ANSWER TO YOUR COMFORT NEEDS



B series Electric baseboard



SOR series High-end convector



RWF series Wall fan heater



MIR series Electronic convector



STE402NP series Electronic thermostat



SHC series Electronic convector



WELCOME TO THE 360 COMFORT ZONE

°STELPRO offers a unique portfolio of innovative products, designed and manufactured in Canada to the highest of standards. From heating and ventilation to electronic controls, °Stelpro is your global comfort solution to enhance your clients' living environment. Peak performance is complimented by optimal efficiency and striking designs, uniting all aspects of comfort.







The Hampton collection provides ample lighting for your daily needs, while adding a layer of modern style to your home's decor. The transitional styling of the Hampton collection is evident in its clean symmetry accented by arching arms and solid design elements. Paired with a crisp line painted glass, the Hampton collection will adapt to many different lighting decors. Create a feeling of harmony throughout your home with additional coordinating.

STANDARD



ICHAN75BPT **OPTIONAL**





IFM213WH



IVL202BPT

ICH423A04BN



ICW52









BEAU FLOR®

Beauflor[®] Resilient Flooring is one of the most extraordinary and fastest growing flooring products available. When you consider its ability to blend authentic beauty, unlimited patterns and unparalleled durability you begin to understand it's not just another flooring product. Beauflor[®] captures the natural essence and textures of wood flooring, ceramic tiles and slate with advanced photographic technology that replicates natural materials. It's natural looking beauty, performance and value has made it a favored flooring product in the RV, Marine, Manufactured Housing and Multi Family Housing Industries.

Beauflor[®] Stands Up To Wear, Stains and Extreme Temperatures

Beauflor's resilient flooring surface, an Engineered Composite, is highly resistant to tears, rips and gouges. Ultra Grip[®] is added to the surface for greater peace of mind and safety underfoot. To keep your floor looking new for years Beauflor adds Multi-Protect[™] in the top layer to resist staining agents like oil, gas, hair color, iodine, mustard – all the possible accidents that can happen in daily life. Unlike vinyl floors with paper or felt backing, Beauflor is produced with unique stable backings that remain stable and resist curling and tearing even in extreme hot or cold temperatures. We back that up with a unique cold crack warranty. However You View it Beauflor[®] is Exceptional RV Flooring

Exceptional Durability

Beauflor's engineered composite wear surface for RV's is so amazing it actually compares favorably with high-quality ceramic flooring! Beauflor has revolutionized resilient flooring for the RV industry with its ability to marry textiles to composite resilient flooring in seamless widths up to 8'2" for the RV industry. Beauflor's PVC backing eliminates curling and cold cracking commonly experienced in the antiguated paper or felt backed vinyl floor products.

Quiet and Comfortable

PVC Foam backings result in quieter and more comfortable floors unlike most hard surface floors such as wood, laminate, vinyl and ceramic.

Safety Underfoot

Ultra Grip[®] is embedded within the "wear" surface of Beauflor[®] and provides greater safety underfoot in dry or wet conditions compared to laminate, vinyl, ceramic and wood floors.

Unparalleled Selection and Value

Beauflor[®] offers a complete collection of resilient floors that allow the designer or manufacturer a choice of styles, underfoot comfort and product performance suited for every application. Beauflor's Unique Selling Proposition is its complete value consisting of lower cost, superior performance and authentic beauty.

STANDARD COLOURS







Texas Oak

619L



UPGRADE COLOURS



D3003



Capri

14302





Chicago 14192



Seattle Taupe 14472



Seattle Shoreline 14474



Birkshires Oak

14204

Aged Barnwood 14494



Camden: Pearl 14501



Grey 17182



14201

-AMINATE FLOORING





Parisienne Oak D2323



Prestige Oak Gray D4167



Canadian Maple D2772



Prestige Oak Dark D4168



White Washed Oak D2987



Prestige Oak Light D4169



Harbour Oak D3570



Jak Lava D4749



Harbour Oak Gray D3572





1日月月日 2日

3¼" Select & Better Birch Semi-Gloss



3¼″ Select Oak Walnut Edition Stain



3¼″ Select & Better Oak Semi-Gloss



3¼″ Select Oak Yukon Stain



3¼″ Select Birch Yukon Stain



3¼″ Select Birch Walnut Edition Stain



MAPLE LEAF + HOMES

655 WILSEY ROAD FREDERICTON, NB E3B 7K3 PHONE: (506) 459-1335

WWW.MAPLELEAFHOMES.CA